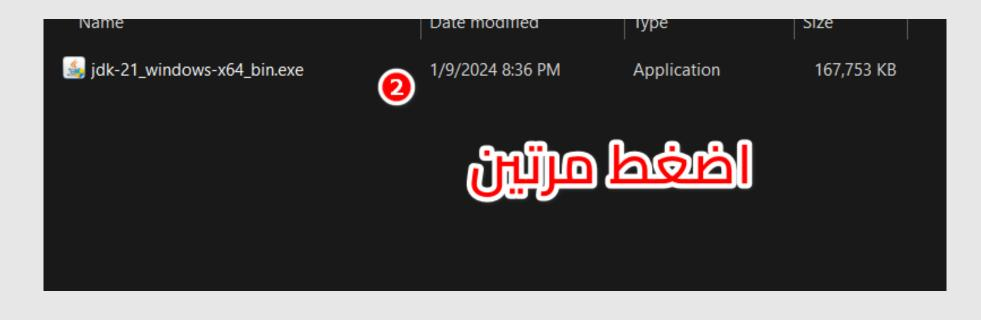
INSTALLING JAVA PROGRAMS

Fatima Thaer Sachit

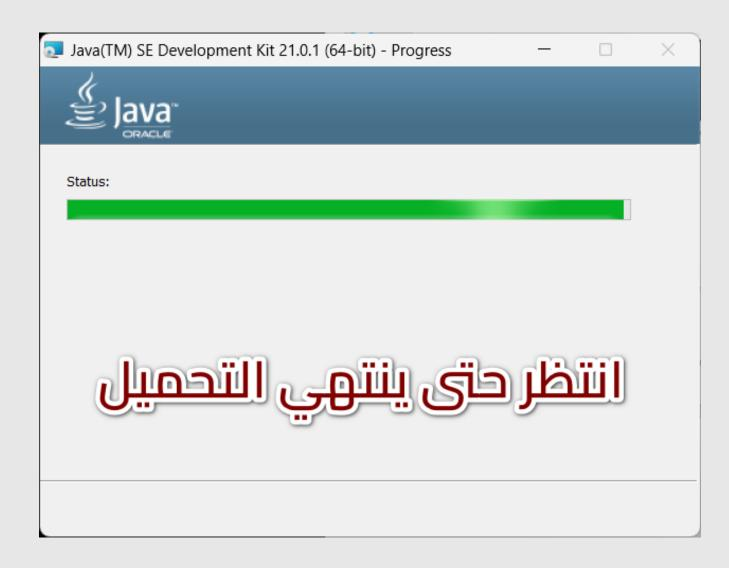


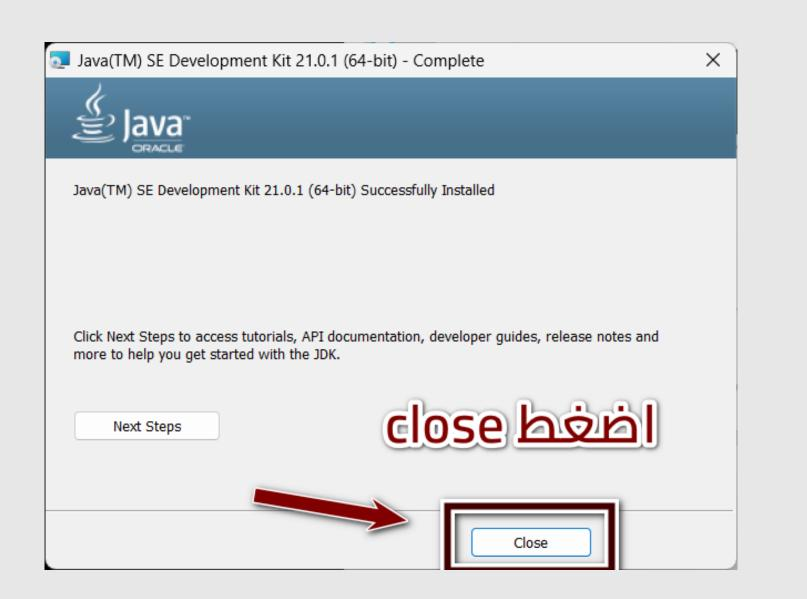




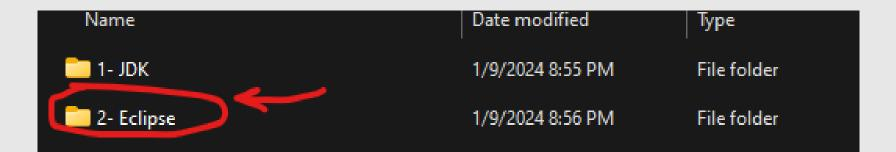


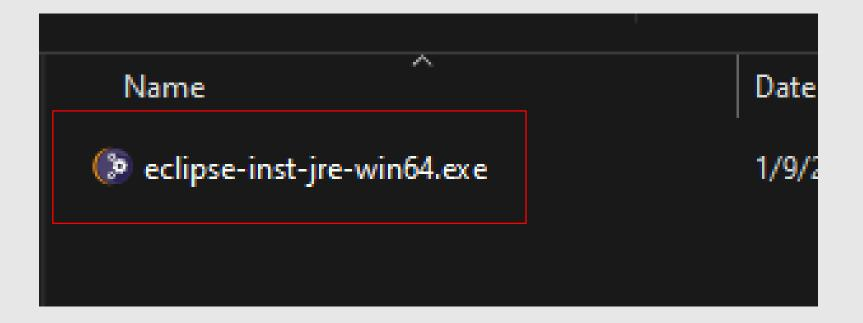














eclipseinstaller by Oomph



 \equiv

<u>details</u>

Java 17+ VM	se.org/justj/jres/17/updates/release/latest 🔻	
Installation Folder	C:\Users\alex_\eclipse\java-2023-12	
	✓ create start menu entry	
	✓ create desktop shortcut	
	▲ INSTALL	
install	hàḋl	
« BACK		

★ SPONSOR

Artifact download is progressing very slowly from the following hosts: h * ttps://eclipse.mirror.liteserver.nl, https://mirror.dkm.cz



Eclipse IDE for Java Developers details

The essential tools for any Java developer, including a Java IDE, a Git client, XML Editor, Maven and Gradle integration.

Java 17+ VM	C:\Program Files\Java\jdk-21	•	
Installation Folder	C:\Users\alex_\eclipse\java-2023-122		
	✓ create start menu entry✓ create desktop shortcut		
	🔅 INSTALLING		
	X Cancel Installation		
تحمیل ack	انتظر اا		

★ SPONSOR × Installation completed successfully. Eclipse IDE for Java Developers <u>details</u> The essential tools for any Java developer, including a Java IDE, a Git client, XML Editor, Maven and Gradle integration. Java 17+ VM C:\Program Files\Java\jdk-21 Installation Folder C:\Users\alex_\eclipse\java-2023-122 create start menu entry create desktop shortcut ► LAUNCH LAUNCH Ideal **<** BACK

Eclipse IDE Launcher			×			
Select a directory as workspace						
Eclipse IDE uses the workspace directory to store its preferences and development artifacts.						
C:\Users\alex_\eclipse-workspace		✓ Bro	owse			
Use this as the default and do not ask again						
2 Launch		Cance	1			

Thank You