



Countries • he/she/they, his/her • Where's he from? fantastic/awful/beautiful 

Numbers 11–30


#### STARTER

Find your country on the map on page 13. Find these countries on the map.


The second	Australia	Brazil	Egypt	China	England	France	Italy	Hungary	Japan	Russia	Spain	Saudi Arabia
	T 2.1 Lis	sten and	repeat.									

# SHE'S FROM JAPAN he/she, his/her

T 2.2 Read and listen. 1



3 T2.3 Read, listen, and repeat.



His name's Ahmed. He's from Egypt.



Her name's Miki. She's from Japan.

#### **GRAMMAR SPOT**

- he's = he is she's = she is
- ►► Grammar Reference 2.1–2.2 p123

T 2.2 Listen and repeat.

Where are you from?

2 Where are you from? Stand up and practise.

I'm from Italy/Libya ... Where ...?



# PRACTICE

### **Cities and countries**

1 Where are the cities? Ask and answer.

Where's Barcelona?	It's in Spain.		
Barcelona	São Paulo		
Beijing	Sydney		
Moscow	Damascus		
Cairo	Budapest		
Los Angeles	London		

T 2.6 Listen and check.

2 Work with a partner.

Student ALook at the photos on this page.Student BLook at the photos on p140.

Ask questions and write the answers.




## Talking about you


3 Ask about the students in the class.














#### **Questions and answers**

4 T 2.7 Listen and complete the conversation. Practise it.





Rosely Hello, I'm Rosely. What's vour name? Bruno \_\_\_\_\_ name's Bruno. R Hello, Bruno. Where are you \_\_\_\_\_? B from Brazil. Where are you from? R Oh, I'm from Brazil, too. \_\_\_\_\_ from São Paulo. **B** Really? I'm from São Paulo, too! R Oh, nice to meet you, Bruno.

**5 T 2.8** Listen and write the countries.

- 1 Claudia: <u>Italy</u> Akemi: \_\_\_\_\_
- 2 Charles: \_\_\_\_\_ Bud: \_\_\_\_\_
- 3 Loretta and Jane: \_\_\_\_\_

6 Match the questions and answers.

- 1 d Where are you from?
- 2 What's her name?
- 3 What's his name?
- 4 Where's he from?
- 5 What's this in English?
- 6 How are you?
- 7 Where's Montreal?

T 2.9 Listen and check.

Work with a partner. Take turns to cover the questions or the answers. Practise them.

### Check it

**7** Tick  $(\checkmark)$  the correct sentence.

	`			
		My name Ahmed. My name's Ahmed.	4	He's from Libya. His from Libya.
The support of the support		What's he's name? What's his name?	5	Where she from? Where's she from?
		'What's his name?' 'K 'What's her name?' 'K		What's her name? What's she name?

- a His name's Fadi. b He's from Amman.

  - c It's in Canada.
  - d I'm from Japan.
  - e Fine, thanks.
  - f Her name's Tatiana.
  - g It's a computer.

# READING AND SPEAKING Where are they from?

1 T 2.10 Read and listen.

This is a photograph of **Claude** and **Holly Duval** from Montreal, in Canada. They are on holiday in New York City. Holly is from Canada and Claude is from France. They are married. Holly is a teacher. Her school is in the centre of Montreal. Claude is a doctor. His hospital is in the centre of Montreal, too.

- 2 Complete the sentences.
  - 1 Holly is from \_\_\_\_\_ in Canada.
  - 2 She's a \_\_\_\_\_.
  - 3 Her \_\_\_\_\_ is in the centre of Montreal.
  - 4 Claude is from \_\_\_\_\_.
  - 5 He's a \_\_\_\_\_.
  - 6 His hospital is in the \_\_\_\_\_ of Montreal.
  - 7 They \_\_\_\_\_ in New York.
  - 8 They are \_\_\_\_\_.
- 3 Write questions with *What* ... ? and *Where* ... ? about Claude and Holly. Ask a partner.

What ... name?Where ... from?Where ... school?Where ... hospital?

GRAMM	AR SPOT
Write is or	are.
She	a teacher.
He	a doctor.
They	from Canada.
►► Gram	mar Reference 2.4 p123

- 4 **T2.11** Listen to Claude and Holly. Complete the conversations.
  - 1 awful (\*) weather C Oh, no! Look at the <u>weather</u> ! H Ugh! It's \_\_\_\_!
  - 2 really good burger
     H Wow! Look at my \_\_\_\_\_!
     It's fantastic!
    - C My burger is \_\_\_\_\_, too!
  - 3 fantastic 🙂 building
    - C What's this <u>building</u>? H It's the Empire State Building! It's \_\_\_\_\_!
  - 4 beautiful ☺ Look C Wow! \_\_\_\_\_ at Central Park! H It's \_\_\_\_\_!





T 2.11 Listen and check. Practise the conversations.

# **EVERYDAY ENGLISH**

Numbers 11-30

1 Say the numbers 1–10 round the class.

2 T 2.12 Listen, read, and repeat.

<b>11</b>	<b>12</b>	<b>13</b>	14	<b>15</b>
eleven	twelve	thirteen	fourteen	fifteen
16	17	18	19	20
sixteen	seventeen	eighteen	nineteen	twenty

Say the numbers 1–20 round the class.

- 3 Write the numbers your teacher says. Say the numbers your teacher writes.
- 4 Match the numbers.

21	twenty-five	
22	twenty-seven	
23	-twenty-one	
24	twenty-eight	
25	twenty-two	
26	twenty-four	
27	twenty-nine	
28	twenty-three	
29	thirty	
30	twenty-six	

T 2.13 Listen and repeat. Say the numbers 1–30 round the class.


**5 T 2.14** Listen and tick ( ) the numbers you hear.

1	22	12/	10	20
2	17	15	16	14
3	21	29	19	9
4	11	7	17	27
5	23	3	13	30

6 Work with a partner.

Student AWrite five numbers. Say them to your partner.Student BWrite the numbers you hear.1424

7 Look at the pictures. How old is he/she?



T 2.15 Listen and find out.