



المرحلة الاولى استاذه المادة م.م.مروة مدلول مهدي محمد



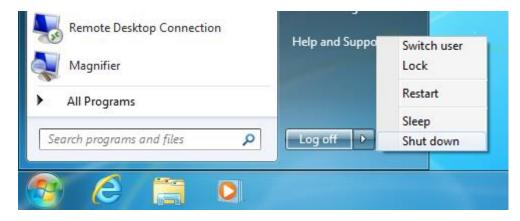
Introduction to Windows

Shut Down Using the Mouse 💞



► A	ll Programs			
Searc	h programs	Shut down 🕨		
@	e		0	

If the button shows something else, there is a tiny arrow is just to the right of it. Click that it's a little difficult, because you have to click only on the tiny arrow. When you click the arrow, a new menu will pop up. Click (Shut down).



log off Using the Mouse 💞

Click There is a tiny arrow there. Click that—it's a little difficult, because you have to click only on the tiny arrow. When you click the arrow, a new menu will pop up. Click log off.



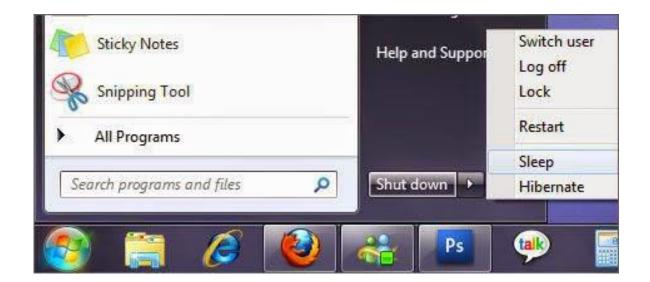
log on Using the Mouse

Click . There is a tiny arrow relationship there. Click that—it's a little difficult, because you have to click only on the tiny arrow. When you click the arrow, a new menu will pop up. Click log in.



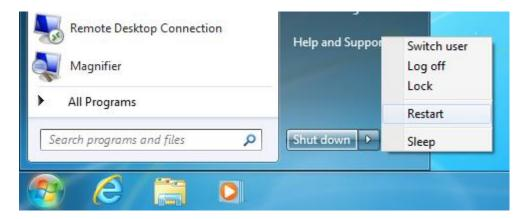
sleep Using the Mouse 🧭

Click There is a tiny arrow there. Click that—it's a little difficult, because you have to click only on the tiny arrow. When you click the arrow, a new menu will pop up. Click sleep.



Restart Using the Mouse

Click . There is a tiny arrow is there. Click that—it's a little difficult, because you have to click only on the tiny arrow. When you click the arrow, a new menu will pop up. Click Restart.



Controlling Windows

The Mouse

MOUSE – a small, hand-held device that is used to control the pointer on the screen.

There are Seven Main Mouse Actions:

- Point
- Click
- Right-click
- Double-click
- Drag
- Right-drag
- Scroll



Common Mouse Pointer Shapes & What They Do

Normal Select	0	Busy	Î	Resizing
ີ່⊳ _ହ Help Select	÷	Move	Ι	Text Select
Working in Background	Ø	Unavailable	Ð	Link Select

Thank you for your attention